
Assessing the effect of fatigue on stadium jumping penalty scores in elite three-day event horses utilizing artificial intelligence

Lauren T. Johns, Madelyn P. Smythe, Savannah Dewberry, Elizabeth A. Staiger, Kyle Allen, Samantha A. Brooks





TEXAS A&M UNIVERSITY School of Veterinary Medicine & Biomedical Sciences

What is eventing?

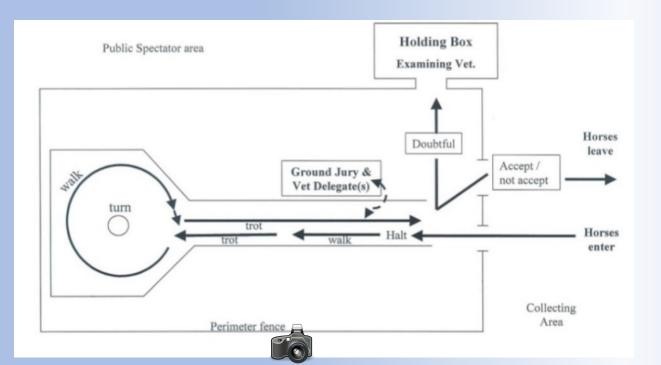
- Equestrian Triathlon
- Heart rate, body temperature, lactatemia, creatine kinase
 - \rightarrow detect modified movement and locomotion (Amory, et. Al., 1993)
- Obstacle height and course length varies between venues (Becker, et. Al., 2022)



(Internationale, F.E., 2023)

Veterinary Inspections

- Pre-competition and post cross country by same veterinary panel as Day A
 - Accepted, not accepted, or holding box
- Based on subjective and non-repeatable guidelines
 - Re-inspections are possible





(Internationale, F.E., 2023)

Objective and Hypothesis

- <u>Hypothesis</u>: Gait changes post crosscountry as detected with Artificial Intelligence technologies will negatively impact performance in the show jumping phase of competition
- Objectives
 - Quantify show jumping performance based on total penalties
 - Assess gait changes pre and post cross country using DeepLabCut







Show jumping performance



Jump Faults





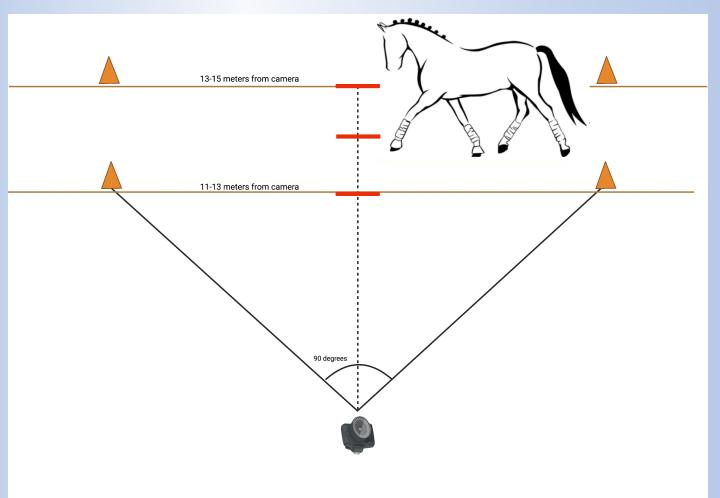


(evententries.com, internationale, F.E., 2023, Smythe, et al., 2023)

Video Collection Protocol

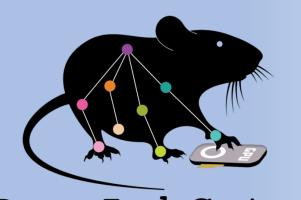


- Camera Specs:
 - Sony α6400
 - 1080 x 720p
 - 120 fps
- 194 privately owned horses
 - evententries.com
- 3 International levels
 - CCI2*, CCI3*, CCI4*
- 5 venues
 - KY and FL



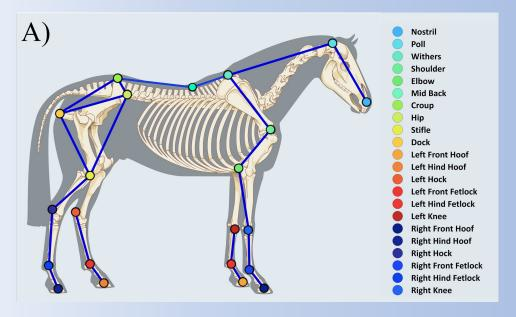
Video Processing

- Software: DeepLabCut
 - 26 Physiological landmarks
- Custom MatLab Pipeline:
 - Produced custom gait parameters



DeepLabCut: a software package for animal pose estimation








(Smythe, et al., 2023)



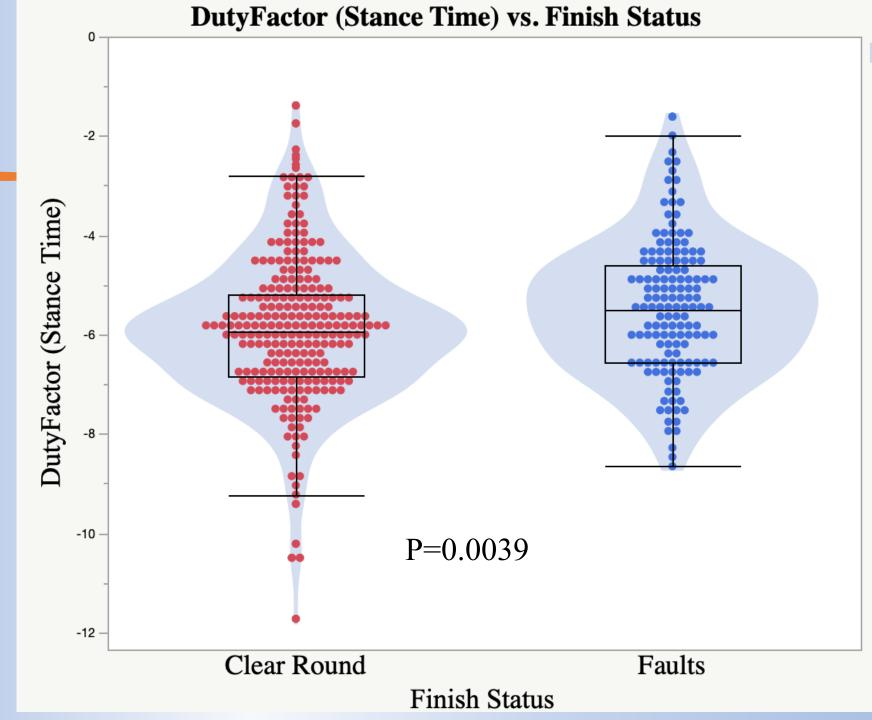
Statistical Analysis

- Horses must have passed both the first and second veterinary inspection (N=194)
- Parameters: Duty Factor (Stance Time), Speed, Stride Length, Fore Limb Extension, Hind Limb Extension
- Standard T-test to compare gait parameters from morning inspection and stadium performance
- Summarized changes pre and post cross country with a Qualitative Discriminant Analysis



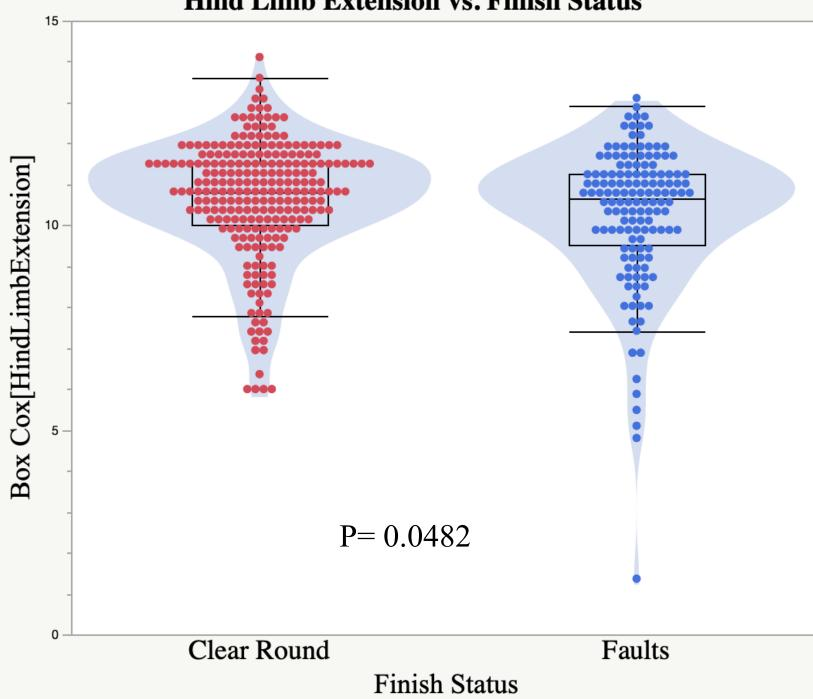
Results

• Morning inspection duty factor



Results

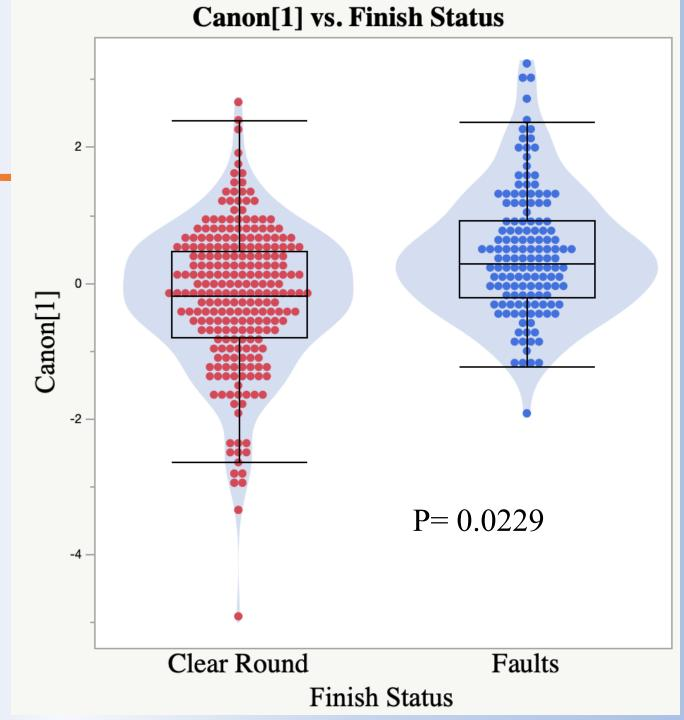
• Morning inspection hind limb extension



Hind Limb Extension vs. Finish Status

Results

 Pre/Post crosscountry summary score (6 gait parameters)



Discussion

Stride parameters and hindlimb length in horses fatigued on a treadmill and at an endurance ride

S. J. WICKLER, H. M. GREENE, K. EGAN, A. ASTUDILLO, D. J. DUTTO, D. F. HOYT

- Stride durations were 5% longer resulting in lower stride frequencies
- In endurance horses, hindlimb length was shorter in fatigue horses

Last Remarks and Limitations

- Not meant to replace veterinarians' role in the mandatory inspections
- Athletic ability and conditioning may vary horse to horse
 - Hoof conformation (Trotter, et. Al., 2004)
- Rider error
- Not a direct detection of gait changes that are indicative of fatigue or minor lameness







Conclusions

- Horses with a greater change in gait post cross country were less successful in show jumping
- Artificial intelligence methods hold promise to detect subtle gait changes







A Look into the Future




- Increase sample size to improve predictive capabilities
- Provide the opportunity to enhance the procedures for mandatory veterinary inspections rather than replace them



Acknowledgments

- Thank you to all horse owners and venues for allowing us to collect video data!
- Thank you Maddy, Dr. Brooks, and all associates for making me this study possible!

- Contact:
 - laurenjohns@ufl.edu



Funding:

- USDA National Institute of Food and Agriculture, Hatch Project [7001788]
- USDA Multistate Project [S1094]
- USA Equestrian Trust [AWD10966, 2021]
- Agriculture Genome to Phenome Initiative [USDA- NIFA award 2021-70412-35233]
- UF Center for Undergraduate Research Travel Award [02010902-101-4600-CRRNT-7000000]

Resources

- 1. Trotter, G.W. (2004) Hoof balance in equine lameness. *Journal of Equine Veterinary Science* **24**, 494-495.
- 2. Bouwman, F.G., van Ginneken, M.M.E., van der Kolk, J.H., van Breda, E. and Mariman, E.C.M. (2010) Novel markers for tying-up in horses by proteomics analysis of equine muscle biopsies. *Comparative Biochemistry and Physiology Part D: Genomics and Proteomics* **5**, 178-183.
- 3. Art, T. and Lekeux, P. (2005) Exercise-induced physiological adjustments to stressful conditions in sports horses. *Livestock Production Science* **92**, 101-111.
- 4. Becker, K. and Lewczuk, D. (2022) Variability of Jump Biomechanics Between Horses of Different Age and Experience Using Commercial Inertial Measurement Unit Technology. *Journal of Equine Veterinary Science* **119**, 104146.
- 5. Smythe, Madelyn Paige and Dewberry, L. Savannah and Staiger, Elizabeth A. and Allen, Kyle and Brooks, Samantha A., (2023) Changes in Gait of Elite Three-Day Event Horses Throughout Competition. [in review]. http://dx.doi.org/10.2139/ssrn.4401594
- 6. Internationale, F.E. (2023) FEI Eventing Rules, 26 edn.
- 7. Evententries.com
- 8. Amory, H., Art, T., Linden, A., Desmecht, D., Buchet, M. and Lekeux, P. (1993) Physiological response to the cross-country phase in eventing horses. *Journal of Equine Veterinary Science* **13**, 646-650.
- 9. Witte, T.H., Hirst, C.V. and Wilson, A.M. (2006) Effect of speed on stride parameters in racehorses at gallop in field conditions. *J Exp Biol* 209, 4389-4397.